

Cleveland Controls **Division of UniControl Inc.**

Model **DFS-221**

AIR PRESSURE SENSING SWITCH WITH FIXED SET POINT RANGE

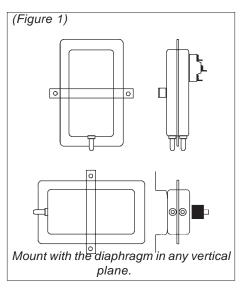
APPLICATION


Model DFS-221 is an airflow proving switch designed for duct heater, oven, and other HVAC or Energy Management applications where an open-mounted, nonadjustable switch is desirable. It is especially suitable for surface-mounting in areas where internal access is limited. It can be used to sense positive, negative, or differential air pressure. The DFS-221 is equipped with a convenient barbed sample line connector that accepts flexible tubing.

GENERAL DESCRIPTION & OPERATION

The plated housing contains a diaphragm and a snap-acting SPDT switch. The barbed sample line connections located on each side of the diaphragm accept flexible tubing. The electrical connection consists of male 1/4-inch quick connect terminals.

The SPDT snap action switch operates on pressure rise of 0.05"w.c., ± 0.02 " w.c. For additional application and technical information, please contact the sales office.





MOUNTING (FIGURE 1)

Select a mounting location which is free from vibration. The DFS-221 must be mounted with the diaphragm in any vertical plane in order to maintain the specified operating set point. Avoid mounting with the sample line connections in the "up" position. Surface mount via the two 3/16" diameter holes on the zinc-plated strap bracket. The mounting holes are 3-7/8" apart.

AIR SAMPLING CONNECTION (FIGURE 2)

The DFS-221 is equipped with two 1/4" slip-on sample line connections, situated on either side of the diaphragm as shown in Figure 2. These connections are suitable for flexible tubing.

Locate the sampling probe a minimum of 1.5 duct diameters downstream from the air source. Install the sampling probe as close to the center of the airstream as possible. Refer to Figure 2 to identify the

high pressure inlet (H) and the low pressure inlet (L). Select one of the five application options listed below, and connect the sample lines as recommended.

POSITIVE PRESSURE ONLY: Connect the sample line to inlet H; inlet L remains open to the atmosphere.

NEGATIVE PRESSURE ONLY: Connect the sample line to inlet L; inlet H remains open to the atmosphere.

TWO NEGATIVE SAMPLES: Connect the higher negative sample to inlet L. Connect the lower negative sample to inlet H.

TWO POSITIVE SAMPLES: Connect the higher positive sample to inlet H. Connect the lower positive sample to inlet L.

ONE POSITIVE AND ONE NEGATIVE **SAMPLE:** Connect the positive sample to inlet H. Connect the negative sample to inlet L.



Cleveland Controls DIVISION OF UNICONTROL INC.

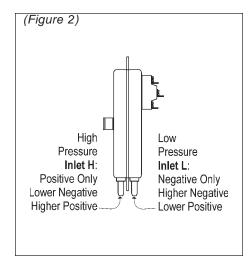
1111 Brookpark Rd Cleveland OH 44109

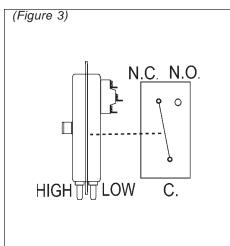
Tel: 216-398-0330 Fax: 216-398-8558

Email:saleshvac@unicontrolinc.com

Web page: http://www.clevelandcontrols.com

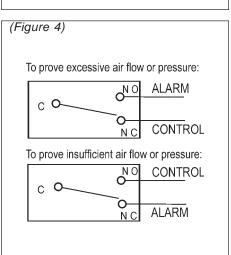
Are you reading a FAX or a COPY of this bulletin? DOWNLOAD the fullcolor PDF version of this and other literature at our website!

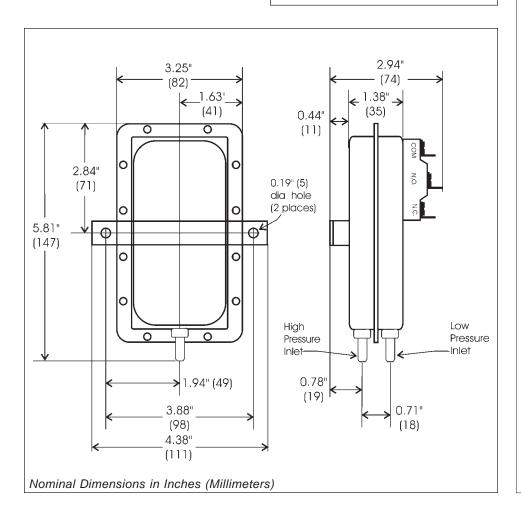




ELECTRICAL CONNECTIONS (FIGURES 3 & 4)

Before pressure is applied to the diaphragm, the switch contacts will be in the normally closed (NC) position. Control and alarm functions are wired as shown in **Figure 4.**





SPECIFICATIONS

CLEVELAND CONTROLS MODEL DFS-221 AIR PRESSURE SENSING SWITCH WITH FIXED SET POINT

Mounting Position: Mount with the diaphragm in any vertical plane to obtain specified operating set point.

Set Point: Fixed to operate on pressure rise at 0.05 ± 0.02 "w.c. $(1.27\pm0.508 \text{ mm})$.

Approximate Switching Differential:

0.02±0.01"w.c.

(0.5082±0.254 mm w.c.)

Measured Media: Air, or combustion byproducts that will not degrade silicone.

Maximum Pressure: ½ psi (0.03 bar).

Operating Temperature Range:

-40F to 180F (-40 to 82C).

Life: 100,000 cycles minimum at 1/2 psi maximum pressure each cycle and at maximum rated electrical load.

Electrical Rating:

300 VA pilot duty at 115 to 277 VAC,

15 amps noninductive to 277 VAC, 60 Hz.

Contact Arrangement: SPDT.

Electrical Connections: Male 1/4" 90°

quick-connect terminals.

Sample Line Connectors: Two barbed

¼" slip-on connectors.

Sample Line Connections: Connectors

accept flexible tubing.

Approval: UL, FM, CSA.
Shipping Weight: 1.2 lbs.

Accessories

· Sample line probes.

• Orifice plugs (pulsation dampers).